Indiana 211 Partnership Inc.

HOUSING NEEDS MARCH 6, 2020 - MAY 21, 2020

22,354 Hoosiers contacted 211 seeking housing services. Week by week analysis indicates the need is up 22.21% since the declared public health emergency.

CLIENT COUNT BY WEEK

Richmond

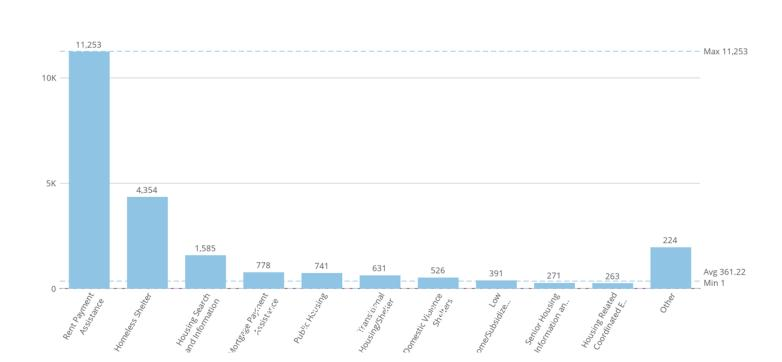
Richmond

Evansville

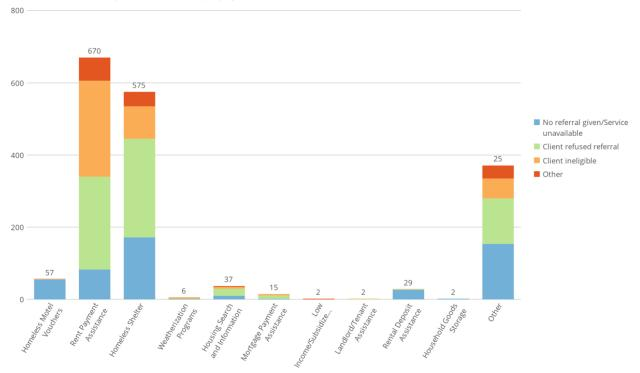
Richmond

CLIENT COUNT BY WEEK

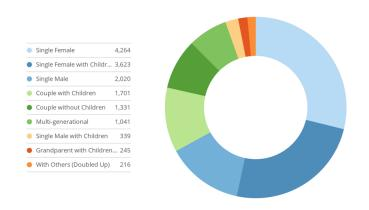
HOUSING NEED BY REFERRAL TYPE



UNMET HOUSING NEED BY REFERRAL TYPE



CLIENTS BY HOUSEHOLD COMPOSITION



EMPLOYMENT STATUS

Of those that responded, **single females** represent the highest
household composition in need. This is
consistent with pre-public health
emergency data. **Unemployed and looking for work** is the highest
reported employment status. This is not
consistent with pre-public health
emergency data where unable to
work/disable was the primary reported
status.

